# TP6/V/1-EC CUTTING BENDING MACHINE FOR AXIAL COMPONENTS VERTICAL MOUNTING

#### EXAMPLES OF FORMS



81.OLO1 STANDARD





The TP6/V/1-EC machine is designed for cutting and bending taped axial components for vertical mounting. It operates components with lead diameters from 0,5 to 0,8mm (.019 to .031"). The bending pitch is determined by the bending cam supplied and it can be changed by replacing this cam with one having different thickness.

TP6/V/1-EC machine is only supplied manual version and for taped components.

WARNING: FOR PITCH 2,54 MM MINIMUM LENGTH BET-WEEN BODY AND TAPE SHALL BE: LENGTH OF THE BODY PLUS 12 MM. THE LENGTH OF THE LEAD FOR THE LARGER PIT-CHES SHALL BE INCREASED BY RELATION

PRODUCTION: TAPED: 50.000

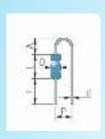
## TP6/V/1-EC STANDARD VERSIONS

### 81.OLO1-PITCH 2,54 MM



MM		IN		
	min max		min max	
A	2	6	.078	.236
L	-	15		.590
F	3	8	.118	.314
D	0,5	3	.019	.118
d	0,5	0,8	.019	.031
P	2,5	4 fix	.11	ix

81.OLO3- PITCH 3,8 MM



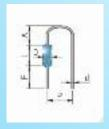
MM		IN		
	min max		min max	
A	2,5	6	.098	.236
L	- 10	15	2000	.590
F	3	8	.118	.314
D	0.5	5	.019	.196
d	0.5	0.8	.019	.031
P	3,8 fix		.15	5 fix

81.OLO4 - PITCH 5,08 MM



MM			IN	
	min max		min max	
A	3	7	.118	.275
L	1.77	15		.590
F	3	8	.118	.314
D	0,5	8	.019	.314
d	0,5	0,8	.019	.031
P	5,08 fix		.2	fix

81.OLO5 - PITCH 7,62 MM



	MM		IN	
	min	max	min max	
A	4	7	.157 .275	
L		15	.590	
F	3	8	.118 .314	
D	0,5	10	.019 .393	
d	0,5	0,8	.019 .031	
P	7,6	2 fix	.3 fix	

# TP6/V/21-EC CUTTING BENDING MACHINE FOR AXIAL COMPONENTS VERTICAL MOUNTING

### EXAMPLES OF FORMS

81.OL21 REINFORCED







The TP6/V/21-EC machine is designed for cutting and bending taped axial components for vertical mounting. It operates components with lead diameters from 0,8 to 1,3 MM (.031 to .051"). The bending pitch is determined by the bending cam supplied and it can be changed by replacing this cam with one having different thickness.

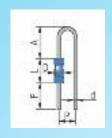
TP6/V/21-EC machine is only supplied manual version and for taped components.

WARNING: FOR PITCH 3,8 MM MINIMUM LENGTH BET-WEEN BODY AND TAPE SHALL BE: LENGTH OF THE BODY PLUS 16 MM. THE LENGTH OF THE LEAD FOR THE LARGER PIT-CHES SHALL BE INCREASED BY RELATION

PRODUCTION: TAPED: 50.000

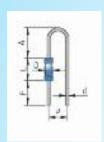
## TP6/V/21-EC STANDARD VERSIONS

81.OL21 - PITCH 3,8 MM



	MM		IN	
	min max		min max	
А	4	9	157	.354
L		15		,590
F	3	8	.118	,314
D	0,8	5	031	,196
d	0,8	1,3	031	.051
P	3,8 flx		.15	fix

81.OL22 - PITCH 5,08 MM



MM		IN		
	mn max		min max	
A	5	9	196	.354
L		15		.590
F	3	8	.118	,314
D	0,8	8	031	.314
d	0,8	1,3	031	.061
P	5,08 fix		2	fix.

81.OL23 - PITCH 7,62 MM



	MM		IN	
	min max		min max	
A	6	9	235	.354
L		15		.590
F	3	8	.118	.314
D	8,0	10	.031	.393
d	6,0	1,3	,031	.051
P	7,62 fx		.3	fix.